R. GLENN

HUBBARD

ANTHONY PATRICK

O'BRIEN



Essentials of Economics


FIFTH EDITION



Practice, Engage, and Assess




- **Enhanced eText**—The Pearson eText gives students access to their textbook anytime, anywhere. In addition to note-taking, highlighting, and bookmarking, the Pearson eText offers interactive and sharing features. Students actively read and learn, through embedded and auto-graded practice, real-time data-graphs, animations, author videos, and more. Instructors can share comments or highlights, and students can add their own, for a tight community of learners in any class.
- Practice—Algorithmically generated homework and study plan exercises with instant feedback ensure varied and productive practice, helping students improve their understanding and prepare for quizzes and tests.
 Draw-graph exercises encourage students to practice the language of economics.





- **Learning Resources**—Personalized learning aids such as Help Me Solve This problem walkthroughs, Teach Me explanations of the underlying concept, and figure Animations provide on-demand help when students need it most.
- Adaptive Study Plan—Monitors each student's progress and offers a continuously personalized study plan based on his or her own homework, quiz, and test results. Includes unlimited practice exercises and the opportunity to prove mastery through quizzes based on recommended learning objectives.





- **Dynamic Study Modules**—With a focus on key topics, these modules work by continuously assessing student performance and activity in real time and, using data and analytics, provide personalized content to reinforce concepts that target each student's particular strengths and weaknesses.
- **Digital Interactives**—Focused on a single core topic and organized in progressive levels, each interactive immerses students in an assignable and auto-graded activity. Digital Interactives are also engaging lecture tools for traditional, online, and hybrid courses, many incorporating real-time data, data displays, and analysis tools for rich classroom discussions.



with MyEconLab®

 Learning Catalytics—Generates classroom discussion, guides lectures, and promotes peer-to-peer learning with real-time analytics. Students can use any device to interact in the classroom, engage with content, and even draw and share graphs.





- Real-Time Data Analysis Exercises—Using current macro data to help students understand the impact of changes in economic variables, Real-Time Data Analysis Exercises communicate directly with the Federal Reserve Bank of St. Louis's FRED® site and update as new data are available.
- Current News Exercises—Every week, current microeconomic and macroeconomic news stories, with accompanying exercises, are posted to MyEconLab. Assignable and auto-graded, these multi-part exercises ask students to recognize and apply economic concepts to real-world events.






- **Experiments**—Flexible, easy-to-assign, auto-graded, and available in Single and Multiplayer versions, Experiments in MyEconLab make learning fun and engaging.
- Reporting Dashboard—View, analyze, and report learning outcomes clearly and easily. Available via the Gradebook and fully mobile-ready, the Reporting Dashboard presents student performance data at the class, section, and program levels in an accessible, visual manner.









- **LMS Integration**—Link from any LMS platform to access assignments, rosters, and resources, and synchronize MyLab grades with your LMS gradebook. For students, new direct, single sign-on provides access to all the personalized learning MyLab resources that make studying more efficient and effective.
- **Mobile Ready**—Students and instructors can access multimedia resources and complete assessments right at their fingertips, on any mobile device.





Essentials of Economics

Fifth Edition

R. Glenn Hubbard
Columbia University

Anthony Patrick O'Brien Lehigh University



Vice President, Business Publishing: Donna Battista

Executive Editor: David Alexander

Executive Development Editor: Lena Buonanno

Editorial Assistant: Michelle Zeng

Vice President, Product Marketing: Maggie Moylan

Director of Marketing, Digital Services and Products: Jeanette Koskinas

Product Marketing Managers: Tricia Murphy, Kaitlyn Banasynski

Field Marketing Manager: Ramona Elmer Product Marketing Assistant: Jessica Quazza Team Lead, Program Management: Ashley Santora

Program Manager: Lindsey Sloan

Team Lead, Project Management: Jeff Holcomb

Project Manager: Carla Thompson Operations Specialist: Carol Melville Creative Director: Blair Brown Art Director: Jon Boylan

Vice President, Director of Digital Strategy and Assessment: Paul Gentile

Manager of Learning Applications: Paul DeLuca

Digital Editor: Denise Clinton

Director, Digital Studio: Sacha Laustsen
Digital Studio Manager: Diane Lombardo
Digital Studio Project Manager: Melissa Honig
Digital Studio Project Manager: Robin Lazrus
Digital Content Team Lead: Noel Lotz

Digital Content Project Lead: Courtney Kamauf

Full-Service Project Management and Composition: Cenveo® Publisher

Services

Interior Designer: Cenveo Publisher Services

Cover Designer: Jon Boylan
Cover Art: © Oleksiy Mark/Fotolia
Printer/Binder: RR Donnelley / Willard
Cover Printer: Phoenix Color / Hagerstown

Microsoft and/or its respective suppliers make no representations about the suitability of the information contained in the documents and related graphics published as part of the services for any purpose. All such documents and related graphics are provided "as is" without warranty of any kind. Microsoft and/or its respective suppliers hereby disclaim all warranties and conditions with regard to this information, including all warranties and conditions of merchantability, whether express, implied or statutory, fitness for a particular purpose, title and non-infringement. In no event shall Microsoft and/or its respective suppliers be liable for any special, indirect or consequential damages or any damages whatsoever resulting from loss of use, data or profits, whether in an action of contract, negligence or other tortious action, arising out of or in connection with the use or performance of information available from the services.

The documents and related graphics contained herein could include technical inaccuracies or typographical errors. Changes are periodically added to the information herein. Microsoft and/or its respective suppliers may make improvements and/or changes in the product(s) and/or the program(s) described herein at any time. Partial screen shots may be viewed in full within the software version specified.

Microsoft® and Windows® are registered trademarks of the Microsoft Corporation in the U.S.A. and other countries. This book is not sponsored or endorsed by or affiliated with the Microsoft Corporation.

FRED ® is a registered trademark and the FRED ® Logo and ST. LOUIS FED are trademarks of the Federal Reserve Bank of St. Louis. http://research.stlouisfed.org/fred2/

Copyright © 2017 by Pearson Education, Inc. or its affiliates. All Rights Reserved. Manufactured in the United States of America. This publication is protected by copyright, and permission should be obtained from the publisher prior to any prohibited reproduction, storage in a retrieval system, or transmission in any form or by any means, electronic, mechanical, photocopying, recording, or otherwise. For information regarding permissions, request forms, and the appropriate contacts within the Pearson Education Global Rights and Permissions department, please visit www.pearsoned.com/permissions/.

Acknowledgments of third-party content appear in the appropriate section within the text.

PEARSON, ALWAYS LEARNING, and MYECONLAB $^{\otimes}$ are exclusive trademarks owned by Pearson Education, Inc. or its affiliates in the U.S. and/or other countries.

Unless otherwise indicated herein, any third-party trademarks, logos, or icons that may appear in this work are the property of their respective owners, and any references to third-party trademarks, logos, icons, or other trade dress are for demonstrative or descriptive purposes only. Such references are not intended to imply any sponsorship, endorsement, authorization, or promotion of Pearson's products by the owners of such marks, or any relationship between the owner and Pearson Education, Inc., or its affiliates, authors, licensees, or distributors.

Library of Congress Cataloging-in-Publication Data

Names: Hubbard, R. Glenn, author. | O'Brien, Anthony Patrick, author. Title: Essentials of economics | R. Glenn Hubbard, Columbia University,

Anthony Patrick O'Brien, Lehigh University.

Description: Fifth Edition. | Boston: Pearson, 2016. | Revised edition of

the authors' Essentials of economics, 2015. | Includes bibliographical references and index.

Identifiers: LCCN 2016005444| ISBN 9780134106922 | ISBN 013410692X

Subjects: LCSH: Economics.

Classification: LCC HB171 .H83 2016 | DDC 330—dc23 LC record available at http://lccn.loc.gov/2016005444

10 9 8 7 6 5 4 3 2 1



For Constance, Raph, and Will

—R. Glenn Hubbard

For Cindy, Matthew, Andrew, and Daniel

—Anthony Patrick O'Brien



ABOUT THE **AUTHORS**



Glenn Hubbard, policymaker, professor, and researcher. R. Glenn Hubbard is the dean and Russell L. Carson Professor of Finance and Economics in the Graduate School of Business at Columbia University and professor of economics in Columbia's Faculty of Arts and Sciences. He is also a research associate of the National Bureau of Economic Research and a director of Automatic Data Processing, Black Rock Closed-End Funds, and MetLife. He received his Ph.D. in economics from Harvard University in 1983. From 2001 to 2003, he served as chairman of the White House Council of Economic Advisers

and chairman of the OECD Economic Policy Committee, and from 1991 to 1993, he was deputy assistant secretary of the U.S. Treasury Department. He currently serves as co-chair of the nonpartisan Committee on Capital Markets Regulation. Hubbard's fields of specialization are public economics, financial markets and institutions, corporate finance, macroeconomics, industrial organization, and public policy. He is the author of more than 100 articles in leading journals, including American Economic Review, Brookings Papers on Economic Activity, Journal of Finance, Journal of Financial Economics, Journal of Money, Credit, and Banking, Journal of Political Economy, Journal of Public Economics, Quarterly Journal of Economics, RAND Journal of Economics, and Review of Economics and Statistics. His research has been supported by grants from the National Science Foundation, the National Bureau of Economic Research, and numerous private foundations.



Tony O'Brien, award-winning professor and researcher. Anthony Patrick O'Brien is a professor of economics at Lehigh University. He received his Ph.D. from the University of California, Berkeley, in 1987. He has taught principles of economics for more than 20 years, in both large sections and small honors classes. He received the Lehigh University Award for Distinguished Teaching. He was formerly the director of the Diamond Center for Economic Education and was named a Dana Foundation Faculty Fellow and Lehigh Class of 1961 Professor of Economics. He has been a visiting professor at the University of

California, Santa Barbara, and the Graduate School of Industrial Administration at Carnegie Mellon University. O'Brien's research has dealt with issues such as the evolution of the U.S. automobile industry, the sources of U.S. economic competitiveness, the development of U.S. trade policy, the causes of the Great Depression, and the causes of black—white income differences. His research has been published in leading journals, including *American Economic Review*, *Quarterly Journal of Economics*, *Journal of Money*, *Credit, and Banking*, *Industrial Relations*, *Journal of Economic History*, and *Explorations in Economic History*. His research has been supported by grants from government agencies and private foundations.

BRIEF CONTENTS

Preface A Word of Thanks	P-1 PART 6: Long-Run Economic G Short-Run Economic Fluctuation			
PART 1: Introduction		Chapter 14: Economic Growth, the Financial System, and Business Cycles	458	
Chapter 1: Economics: Foundations and Models	2	Chapter 15: Aggregate Demand and Aggregate	40	
Appendix: Using Graphs and Formulas	27	Supply Analysis	494	
Chapter 2: Trade-offs, Comparative Advantage, and the Market System	40	Appendix: Macroeconomic Schools of Thought	531	
Chapter 3 : Where Prices Come From: The Interaction		PART 7: Monetary and Fiscal Policy		
of Demand and Supply	72	Chapter 16: Money, Banks, and the Federal Reserve System	536	
PART 2: Markets in Action: Policy and		Chapter 17: Monetary Policy	574	
Applications		Chapter 18: Fiscal Policy	618	
Chapter 4: Market Efficiency and Market Failure	108	Chapter 19: Comparative Advantage,		
Chapter 5: The Economics of Health Care	150	International Trade, and Exchange Rates	660	
PART 3: Microeconomic Foundations: Consumers and Firms		Glossary Company Index Subject Index	G-1 I-1 I-3	
Chapter 6: Firms, the Stock Market, and Corporate Governance	184	Credits	C-1	
Chapter 7: Consumer Choice and Elasticity	210			
Chapter 8: Technology, Production, and Costs	258			
PART 4: Market Structure and Firm Strategy				
Chapter 9: Firms in Perfectly Competitive Markets	288			
Chapter 10: Monopoly and Antitrust Policy	324			
Chapter 11: Monopolistic Competition and Oligopoly	356			
PART 5: Macroeconomic Foundations				
Chapter 12: GDP: Measuring Total Production and Income	394			
Chapter 13: Unemployment and Inflation	420			

CONTENTS

Preface	P-1	Taking into Account More Than Two Variables	
A Word of Thanks	P-27	on a Graph	30
		Positive and Negative Relationships	32
PART 1: Introduction		Determining Cause and Effect	32
PART I. IIIIIOGUCIIOII		Are Graphs of Economic Relationships	
		Always Straight Lines?	34
CHAPTER 1: Economics: Foundations		Slopes of Nonlinear Curves	34
and Models	2	Formulas	34
Will Count Desire Desire I will the Unit Count	2	Formula for a Percentage Change	35
Will Smart Devices Revolutionize Health Care?	3	Formulas for the Areas of a Rectangle and	
1.1 Three Key Economic Ideas	4	a Triangle	36
People Are Rational	5 5	Summary of Using Formulas	37
People Respond to Economic Incentives)	Problems and Applications	37
Making the Connection: Does Health Insurance	_		
Give People an Incentive to Become Obese?	5 7	CHAPTER 2: Trade-offs, Comparative	
Optimal Decisions Are Made at the Margin Solved Problem 1.1: OraSure Makes a Decision	/	Advantage, and the Market System	40
at the Margin	7	Managers at Tesla Motors Face Trade-offs	41
1.2 The Economic Problem That Every Society		2.1 Production Possibilities Frontiers	
Must Solve	8	and Opportunity Costs	42
Making the Connection: It's Saturday Afternoon		Graphing the Production Possibilities Frontier	42
Why Aren't You at the Game?	9	Solved Problem 2.1: Drawing a Production	
What Goods and Services Will Be Produced?	10	Possibilities Frontier for Tesla Motors	44
How Will the Goods and Services Be Produced?	10	Increasing Marginal Opportunity Costs	46
Who Will Receive the Goods and Services Produce	d? 10	Economic Growth	47
Centrally Planned Economies versus		2.2 Comparative Advantage and Trade	48
Market Economies	10	Specialization and Gains from Trade	48
The Modern "Mixed" Economy	11	Absolute Advantage versus Comparative Advantage	50
Efficiency and Equity	12	Comparative Advantage and the Gains from Trade	51
1.3 Economic Models	12	Don't Let This Happen to You Don't Confuse	
The Role of Assumptions in Economic Models	13	Absolute Advantage and Comparative	
Forming and Testing Hypotheses in Economic Mod		Advantage	51
Positive and Normative Analysis	14	Solved Problem 2.2: Comparative Advantage	
Don't Let This Happen to You Don't Confuse		and the Gains from Trade	52
Positive Analysis with Normative Analysis	15	Making the Connection: Comparative Advantage,	
Economics as a Social Science	15	Opportunity Cost, and Housework	53
Making the Connection: Should Medical		2.3 The Market System	54
School Be Free?	16	The Circular Flow of Income	55
1.4 Microeconomics and Macroeconomics	17	The Gains from Free Markets	56
1.5 A Preview of Important Economic Terms	17	The Market Mechanism	56
Conclusion	19	Making the Connection: A Story of the	
An Inside Look: Smart Medical Devices—Right		Market System in Action: How Do You	
Before Your Very Eyes	20	Make an iPad?	57
*Chapter Summary and Problems	22	The Role of the Entrepreneur in the Market System	59
Key Terms, Summary, Review Questions, Problems and Appl	ications	The Legal Basis of a Successful Market System Making the Connection: An Elementary Case of	59
Appendix: Using Graphs and Formulas	27	Copyright	61
Graphs of One Variable	28	Conclusion	6 3
Graphs of Two Variables	29	An Inside Look: You're Going to Need a MUCH	
Slopes of Lines	30	Bigger Charging Station	64

 $^{{\}rm *These\ end-of-chapter\ resource\ materials\ repeat\ in\ all\ chapters.\ Select\ chapters\ also\ include\ Real-Time\ Data\ Exercises.}$

CHAPTER 3: Where Prices Come From: The		4.1 Consumer Surplus and Producer Surplus	110
Interaction of Demand and Supply	72	Consumer Surplus	110
	7.0	Making the Connection: The Consumer Surplus	
How Smart Is Your Watch?	73	from Broadband Internet Service	113
3.1 The Demand Side of the Market	7 4	Producer Surplus	113
Demand Schedules and Demand Curves	74 75	What Consumer Surplus and Producer	
The Law of Demand	75	Surplus Measure	114
What Explains the Law of Demand?	75	4.2 The Efficiency of Competitive Markets	115
Holding Everything Else Constant: The Ceteris		Marginal Benefit Equals Marginal Cost in	
Paribus Condition	76	Competitive Equilibrium	115
Variables That Shift Market Demand	76	Economic Surplus	116
Making the Connection: Are Smartwatches		Deadweight Loss	116
Substitutes for Smartphones?	77	Economic Surplus and Economic Efficiency	117
Making the Connection: Tough Times for		4.3 Government Intervention in the Market: Price	
Big Macs and Golf	78	Floors and Price Ceilings	117
A Change in Demand versus a Change in Quantity		Price Floors: Government Policy in	
Demanded	81	Agricultural Markets	118
Making the Connection: Forecasting the		Making the Connection: Price Floors in Labor	110
Demand for iPhones	81	Markets: The Debate over Minimum	
3.2 The Supply Side of the Market	82	Wage Policy	119
Supply Schedules and Supply Curves	83	Price Ceilings: Government Rent Control Policy in	11/
The Law of Supply	83	Housing Markets	121
Variables That Shift Market Supply	83	Don't Let This Happen to You Don't Confuse	121
A Change in Supply versus a Change in Quantity		"Scarcity" with "Shortage"	122
Supplied	86	Black Markets and Peer-to-Peer Sites	122
3.3 Market Equilibrium: Putting Demand		Solved Problem 4.3: What's the Economic Effect	122
and Supply Together	86		122
How Markets Eliminate Surpluses and Shortages	87	of a Black Market in Renting Apartments?	123
Demand and Supply Both Count	88	The Results of Government Price Controls:	124
Solved Problem 3.3: Demand and Supply		Winners, Losers, and Inefficiency	124
Both Count: A Tale of Two Letters	88	Making the Connection: Why Is Uber Such a	124
3.4 The Effect of Demand and Supply Shifts		Valuable Company?	124
on Equilibrium	90	Positive and Normative Analysis of Price	105
The Effect of Shifts in Supply on Equilibrium	90	Ceilings and Price Floors	125
The Effect of Shifts in Demand on Equilibrium	90	4.4 Externalities and Economic Efficiency	125
The Effect of Shifts in Demand and Supply over Time	90	The Effect of Externalities	126
Making the Connection: Demand and Supply	70	Externalities and Market Failure	128
Trashes Plastic Recycling	92	What Causes Externalities?	128
Solved Problem 3.4: Can We Predict Changes	72	4.5 Government Policies to Deal with Externalities	
· · · · · · · · · · · · · · · · · · ·	94	Imposing a Tax When There Is a Negative Externality	129
in the Price and Quantity of Beef?	9 4 96	Providing a Subsidy When There Is a Positive	
Shifts in a Curve versus Movements along a Curve	90	Externality	129
Don't Let This Happen to You Remember:		Making the Connection: Should the Government	
A Change in a Good's Price Does Not Cause	0.6	Tax Cigarettes and Soda?	130
the Demand or Supply Curve to Shift	96	Solved Problem 4.5: Dealing with the	
Conclusion	97	Externalities of Car Driving	132
An Inside Look: Apple Watch Inspires	0.0	Command-and-Control versus Market-Based	
Development of Complementary Products	98	Approaches	133
		The End of the Sulfur Dioxide Cap-and-	
PART 2: Markets in Action: Policy and		Trade System	134
		Are Tradable Emission Allowances Licenses to	
Applications		Pollute?	134
		Making the Connection: Can a Carbon Tax	
CHAPTER 4: Market Efficiency		Reduce Global Warming?	134
and Market Failure	108	· ·	
		Conclusion	137
The Sharing Economy, Phone Apps, and	100	An Inside Look at Policy: Airbnb Customers	100
Rent Control	109	to Pay Hotel Taxes	138

CHAPTER 5: The Economics of Health Care	150	Making the Connection: The Rating Game: Is the	
How Much Will You Pay for Health Insurance?	151	U.S. Treasury Likely to Default on Its Bonds?	191
5.1 The Improving Health of People in the		Stock and Bond Markets Provide Capital—and	
United States	152	Information	193
Changes over Time in U.S. Health	153	Don't Let This Happen to You When Twitter	
Reasons for Long-Run Improvements		Shares Are Sold, Twitter Doesn't Get	
in U.S. Health	153	the Money	194
5.2 Health Care around the World	154	The Fluctuating Stock Market	194
The U.S. Health Care System	154	Making the Connection: Why Are Many People	
Making the Connection: The Increasing		Poor Stock Market Investors?	195
Importance of Health Care in the U.S. Economy	156	Solved Problem 6.2: Why Does Warren Buffett	
The Health Care Systems of Canada, Japan,		Like Mutual Funds?	196
and the United Kingdom	157	6.3 Using Financial Statements to Evaluate	
Comparing Health Care Outcomes around	107	a Corporation	197
the World	158	The Income Statement	198
5.3 Information Problems and Externalities	170	The Balance Sheet	199
in the Market for Health Care	160	6.4 Corporate Governance Policy and the	
Adverse Selection and the Market for "Lemons"	160	Financial Crisis of 2007–2009	199
Asymmetric Information in the Market for Health	100	The Accounting Scandals of the Early 2000s	199
Insurance	161	The Financial Crisis of 2007–2009	200
Don't Let This Happen to You Don't Confuse	101	Did Principal–Agent Problems Help Cause	
Adverse Selection with Moral Hazard	162	the 2007–2009 Financial Crisis?	201
Externalities in the Market for Health Care	163	Solved Problem 6.4: Will Dodd-Frank Improve	
Should the Government Run the Health	105	Corporate Governance?	202
Care System?	165	Conclusion	203
5.4 The Debate over Health Care Policy	10)		
in the United States	166	CHAPTER 7: Consumer Choice	
The Rising Cost of Health Care	166	and Elasticity	210
Making the Connection: Are U.S. Firms	100	J.C. Penney Customers Didn't Buy into	
Handicapped by Paying for Their Employees'		"Everyday Low Prices"	211
Health Insurance?	168	7.1 Utility and Consumer Decision Making	212
Explaining Increases in Health Care Spending	169	An Overview of the Economic Model of	212
Solved Problem 5.4: Recent Trends in Health Care		Consumer Behavior	212
The Continuing Debate over Health Care Policy	173	Utility	212
Making the Connection: How Much Is That	1/)	The Principle of Diminishing Marginal Utility	213
MRI Scan?	175	The Rule of Equal Marginal Utility per	217
Conclusion	177 177	Dollar Spent	213
Conclusion	1//	Solved Problem 7.1: Finding the Optimal	217
		Level of Consumption	216
PART 3: Microeconomic Foundations:		What if the Rule of Equal Marginal Utility	210
Consumers and Firms		per Dollar Does Not Hold?	217
		Don't Let This Happen to You Equalize Marginal	21/
		Utilities per Dollar	218
CHAPTER 6: Firms, the Stock Market, and		The Income Effect and Substitution Effect of a Price	210
Corporate Governance	184	Change	219
Is Twitter the Next Facebook?	185	7.2 Where Demand Curves Come From	220
	186	Making the Connection: Are There Any Upward-	220
6.1 Types of Firms	186	, 1	222
Who Is Liable? Limited and Unlimited Liability	180	Sloping Demand Curves in the Real World?	222
Corporations Earn the Majority of Revenue and	107	7.3 Social Influences on Decision Making	223
Profits	187	The Effects of Celebrity Endorsements	223
Making the Connection: Why Are Fewer	100	Network Externalities	224
Young People Starting Businesses?	188	Does Fairness Matter?	225
The Structure of Corporations and the	100	Making the Connection: Is Uber Price Gouging?	228
Principal–Agent Problem	189	7.4 Behavioral Economics: Do People Make	225
6.2 How Firms Raise Funds	190	Their Choices Rationally?	229
Sources of External Funds	190	Pitfalls in Decision Making	229

Making the Connection: A Blogger Who Understa	nds	Making the Connection: Adam Smith's Famous	
the Importance of Ignoring Sunk Costs	231	Account of the Division of Labor in a	
The Behavioral Economics of Shopping	232	Pin Factory	267
Making the Connection: J.C. Penney Meets		The Relationship between Marginal Product	
Behavioral Economics	233	and Average Product	267
7.5 The Price Elasticity of Demand and		An Example of Marginal and Average Values:	
Its Measurement	234	College Grades	268
Measuring the Price Elasticity of Demand	234	8.4 The Relationship between Short-Run	
Elastic Demand and Inelastic Demand	235	Production and Short-Run Cost	269
An Example of Computing Price Elasticities	235	Marginal Cost	269
The Midpoint Formula	236	Why Are the Marginal and Average Cost	
Solved Problem 7.5: Calculating the Price		Curves U Shaped?	269
Elasticity of Demand	237	Solved Problem 8.4: Calculating Marginal	
When Demand Curves Intersect,		Cost and Average Cost	271
the Flatter Curve Is More Elastic	238	8.5 Graphing Cost Curves	272
Polar Cases of Perfectly Elastic and Perfectly		8.6 Costs in the Long Run	274
Inelastic Demand	239	Economies of Scale	274
Don't Let This Happen to You Don't Confuse		Long-Run Average Cost Curves for Automobile	
Inelastic with Perfectly Inelastic	239	Factories	275
7.6 The Determinants of the Price		Solved Problem 8.6: Using Long-Run Average	
Elasticity of Demand	241	Cost Curves to Understand Business Strategy	275
Availability of Close Substitutes	241	Making the Connection: The Colossal River Rouge	:
Passage of Time	241	Diseconomies of Scale at Ford Motor Company	277
Luxuries versus Necessities	241	Don't Let This Happen to You Don't Confuse	
Definition of the Market	241	Diminishing Returns with Diseconomies	
Share of a Good in a Consumer's Budget	242	of Scale	278
Some Estimated Price Elasticities of Demand	242	Conclusion	279
7.7 The Relationship between Price Elasticity of			
Demand and Total Revenue	243	PART 4: Market Structure and Firm	
Elasticity and Revenue with a Linear Demand Curve	244		
Solved Problem 7.7: Price and Revenue Don't		Strategy	
Always Move in the Same Direction	245		
Making the Connection: Why Does Amazon		CHAPTER 9: Firms in Perfectly	
Care about Price Elasticity?	246	Competitive Markets	288
Conclusion	248	·	
		Are Cage-Free Eggs the Road to Riches?	289
CHAPTER 8: Technology,		9.1 Perfectly Competitive Markets	291
Production, and Costs	258	A Perfectly Competitive Firm Cannot Affect	201
		the Market Price	291
Will the Cost of MOOCs Revolutionize	250	The Demand Curve for the Output of a Perfectly	202
Higher Education?	259	Competitive Firm	292
8.1 Technology: An Economic Definition	260	Don't Let This Happen to You Don't Confuse the	
Making the Connection: UPS Uses Technology	2.40	Demand Curve for Farmer Parker's Wheat	
to Deal with a Surge in Holiday Packages	260	with the Market Demand Curve for Wheat	292
8.2 The Short Run and the Long Run in Economics	261	9.2 How a Firm Maximizes Profit in a Perfectly	202
The Difference between Fixed Costs and	2.1	Competitive Market	293
Variable Costs	261	Revenue for a Firm in a Perfectly Competitive Market	294
Making the Connection: Fixed Costs in the	2.42	Determining the Profit-Maximizing Level	20.4
Publishing Industry	262	of Output	294
Implicit Costs versus Explicit Costs	262	9.3 Illustrating Profit or Loss on the Cost	201
The Production Function	263	Curve Graph	296
A First Look at the Relationship between	264	Showing Profit on a Graph	297
Production and Cost	264	Solved Problem 9.3: Determining	200
8.3 The Marginal Product of Labor and	265	Profit-Maximizing Price and Quantity	298
the Average Product of Labor	265	Don't Let This Happen to You Remember That	
The Law of Diminishing Returns Graphing Production	265	Firms Maximize Their Total Profit, Not Their Profit per Unit	200
GIADRIO PROGUCIOTI	266	Profit der unit	300

Illustrating When a Firm Is Breaking Even or		Measuring the Efficiency Losses from	
Operating at a Loss	300	Monopoly	338
Making the Connection: Losing Money in the		How Large Are the Efficiency Losses Due	
Solar Panel Industry	301	to Monopoly?	339
9.4 Deciding Whether to Produce or to Shut		Market Power and Technological Change	340
Down in the Short Run	302	10.5 Government Policy toward Monopoly	340
The Supply Curve of a Firm in the Short Run	303	Antitrust Laws and Antitrust Enforcement	340
Solved Problem 9.4: When to Shut Down an		Making the Connection: Did Apple Violate	
Oil Well	304	the Law in Pricing e-Books?	341
The Market Supply Curve in a Perfectly		Mergers: The Trade-off between Market Power and	
Competitive Industry	305	Efficiency	343
9.5 "If Everyone Can Do It, You Can't Make		The Department of Justice and FTC Merger	
Money at It": The Entry and Exit of Firms		Guidelines	344
in the Long Run	305	Regulating Natural Monopolies	346
Economic Profit and the Entry or Exit Decision	306	Solved Problem 10.5: What Should Your College	
Long-Run Equilibrium in a Perfectly Competitive		Charge for a MOOC?	347
Market	309	Conclusion	349
The Long-Run Supply Curve in a Perfectly			
Competitive Market	309	CHAPTER 11: Monopolistic Competition	
Making the Connection: In the Apple App Store,		and Oligopoly	356
Easy Entry Makes the Long Run Pretty Short	311		
Increasing-Cost and Decreasing-Cost Industries	311	Is Chipotle the New McDonald's?	357
9.6 Perfect Competition and Efficiency	312	11.1 Demand and Marginal Revenue for a Firm	2=0
Productive Efficiency	312	in a Monopolistically Competitive Market	358
Solved Problem 9.6: How Productive Efficiency		The Demand Curve for a Monopolistically	2 = 4
Benefits Consumers	312	Competitive Firm	358
Allocative Efficiency	314	Marginal Revenue for a Firm with a	2 = 4
Conclusion	315	Downward-Sloping Demand Curve	359
		11.2 How a Monopolistically Competitive Firm	261
CHAPTER 10: Monopoly and Antitrust Policy	324	Maximizes Profit in the Short Run	361
A Monopoly on Lobster Dinners in Maine?	325	Solved Problem 11.2: Does Minimizing Cost	244
10.1 Is Any Firm Ever Really a Monopoly?	326	Maximize Profit at Apple?	362
Making the Connection: Is the NCAA	720	11.3 What Happens to Profits in the Long Run?	364
a Monopoly?	326	How Does the Entry of New Firms Affect the	2.
10.2 Where Do Monopolies Come From?	328	Profits of Existing Firms?	364
Government Action Blocks Entry	328	Don't Let This Happen to You Don't Confuse	
Making the Connection: Does Hasbro Have a	320	Zero Economic Profit with Zero Accounting	261
	329	Profit	365
Monopoly on Monopoly? Control of a Key Resource	330	Making the Connection: Is the Trend toward	
Making the Connection: Are Diamond Profits	330	Healthy Eating a Threat to Chipotle's Market	261
Forever? The De Beers Diamond Monopoly	330	Niche?	365
Network Externalities	331	Is Zero Economic Profit Inevitable in	26
	332	the Long Run?	366
Natural Monopoly	332	Solved Problem 11.3: Buffalo Wild Wings	2.
10.3 How Does a Monopoly Choose Price and Output?	333	Increases Costs to Increase Demand	366
Marginal Revenue Once Again	333	11.4 Comparing Monopolistic Competition	244
	335	and Perfect Competition	368
Profit Maximization for a Monopolist)))	Excess Capacity under Monopolistic Competition	369
Solved Problem 10.3: Finding the		Is Monopolistic Competition Inefficient?	369
Profit-Maximizing Price and Output for a	336	How Consumers Benefit from Monopolistic	2.11
Cable Monopoly	330	Competition	369
Don't Let This Happen to You Don't Assume		Making the Connection: Are All Cupcakes	2=
That Charging a Higher Price Is Always More	327	the Same?	370
Profitable for a Monopolist	337	11.5 Oligopoly and Barriers to Entry	370
10.4 Does Monopoly Reduce Economic	337	Barriers to Entry	371
Efficiency?		Making the Connection: Hard Times in	373
Comparing Monopoly and Perfect Competition	337	Atlantic City	

11.6 Game Theory and Oligopoly	374	Disposable Personal Income	412
A Duopoly Game: Price Competition between		The Division of Income	412
Two Firms	374	Conclusion	413
Firm Behavior and the Prisoner's Dilemma	376		
Solved Problem 11.6: Is Same-Day		CHAPTER 13: Unemployment and Inflation	420
Delivery a Prisoner's Dilemma for Walmart		Why Is JPMorgan Chase Laying Off Workers?	42 1
and Amazon?	376	13.1 Measuring the Unemployment Rate, the	
Can Firms Escape the Prisoner's Dilemma?	377	Labor Force Participation Rate, and the	
Making the Connection: Do Airlines Collude on		Employment–Population Ratio	422
Capacity to Keep Prices High?	379	The Household Survey	422
Cartels: The Case of OPEC	380	Solved Problem 13.1: What Happens if the BLS	122
Conclusion	382	Includes the Military?	424
		Problems with Measuring the	72-
PART 5: Macroeconomic Foundations	3	Unemployment Rate	425
		Trends in Labor Force Participation	426
OLIA PETER TO CORD. Ma consulta di Tatal		Unemployment Rates for Different Groups	427
CHAPTER 12: GDP: Measuring Total			428
Production and Income	394	How Long Are People Typically Unemployed?	420
Ford Motor Company Rides the Business		Making the Connection: Eight Million Workers	428
Cycle	395	Are Missing!	420
12.1 Gross Domestic Product Measures		The Establishment Survey: Another Measure of	420
Total Production	397	Employment	429
Measuring Total Production: Gross Domestic	271	Revisions in the Establishment Survey	
Product	397	Employment Data: How Bad Was the	120
Solved Problem 12.1: Calculating GDP	398	2007–2009 Recession?	430
Production, Income, and the Circular-Flow	370	Job Creation and Job Destruction over Time	431
Diagram	398	13.2 Types of Unemployment	431
Components of GDP	400	Frictional Unemployment and Job Search	432
Don't Let This Happen to You Remember What	400	Structural Unemployment	432
Economists Mean by Investment	401	Cyclical Unemployment	433
	401	Full Employment	433
An Equation for GDP and Some Actual Values	401	Making the Connection: How Should We	
Making the Connection: Adding More of Lady	402	Categorize Unemployment at JPMorgan Chase?	433
Gaga to GDP	402	13.3 Explaining Unemployment	434
Measuring GDP Using the Value-Added Method 12.2 Does GDP Measure What We Want It	403	Government Policies and the Unemployment Rate	434
to Measure?	404	Labor Unions	436
	404	Efficiency Wages	436
Shortcomings in GDP as a Measure of	10.1	13.4 Measuring Inflation	436
Total Production	404	The Consumer Price Index	437
Making the Connection: Why Do Many		Is the CPI Accurate?	438
Developing Countries Have Such Large	405	Don't Let This Happen to You Don't	
Underground Economies?	405	Miscalculate the Inflation Rate	439
Shortcomings of GDP as a Measure of	10.6	The Producer Price Index	44(
Well-Being	406	13.5 Using Price Indexes to Adjust for the	
12.3 Real GDP versus Nominal GDP	407	Effects of Inflation	440
Calculating Real GDP	407	Solved Problem 13.5: What Has Been Happening	
Solved Problem 12.3: Calculating Real GDP	407	with Real Wages in the United States?	44]
Comparing Real GDP and Nominal GDP	408	13.6 Nominal Interest Rates versus Real	
The GDP Deflator	408	Interest Rates	442
Making the Connection: How Did the		13.7 Does Inflation Impose Costs on the	
Standard of Living in Nigeria Almost Double		Economy?	444
Overnight?	410	Inflation Affects the Distribution of Income	444
12.4 Other Measures of Total Production		The Problem with Anticipated Inflation	444
and Total Income	411	The Problem with Unanticipated Inflation	445
Gross National Product	411	Making the Connection: What's So Bad about	
National Income	411	Falling Prices?	446
Personal Income	412	Conclusion	447

and Short-Run Economic Fluctuations		Aggregate Demand Changed the Most during	
		the 2007–2009 Recession?	503 504
CHAPTER 14: Economic Growth, the		15.2 Aggregate Supply The Long-Run Aggregate Supply Curve	50 4 505
Financial System, and Business Cycles	458	The Short-Run Aggregate Supply Curve	505
		Making the Connection: How Sticky Are Wages?	506
Economic Growth and the Business Cycle at		Shifts of the Short-Run Aggregate Supply Curve	500
Corning, Inc.	459	versus Movements along It	508
14.1 Long-Run Economic Growth	460	Variables That Shift the Short-Run Aggregate	500
Making the Connection: The Connection		66 6	508
between Economic Prosperity and Health	462	Supply Curve	200
Calculating Growth Rates and the Rule of 70	463	15.3 Macroeconomic Equilibrium in the Long Run and the Short Run	510
What Determines the Rate of Long-Run Growth?	464		
Solved Problem 14.1: Where Does Productivity		Recessions, Expansions, and Supply Shocks	511
Come From?	465	Making the Connection: Does It Matter What	512
Making the Connection: Can India Sustain Its		Causes a Decline in Aggregate Demand?	512
Rapid Growth?	466	Making the Connection: How Long Is the Long	515
Potential GDP	467	Run in Macroeconomics?	515
14.2 Saving, Investment, and the Financial System	468	15.4 A Dynamic Aggregate Demand	F1 7
An Overview of the Financial System	468	and Aggregate Supply Model	517
The Macroeconomics of Saving and Investment	470	What Is the Usual Cause of Inflation?	518
The Market for Loanable Funds	471	The Recession of 2007–2009	518
Making the Connection: Ebenezer Scrooge:		Solved Problem 15.4: Showing the Oil Shock	
Accidental Promoter of Economic Growth?	473	of 1974–1975 on a Dynamic Aggregate	
Solved Problem 14.2: Are Future Budget		Demand and Aggregate Supply Graph	521
Deficits a Threat to the Economy?	475	Conclusion	523
14.3 The Business Cycle	4 77		
Some Basic Business Cycle Definitions	477	Appendix: Macroeconomic Schools of Thought	531
How Do We Know When the Economy Is in a		The Monetarist Model	531
Recession?	478	The New Classical Model	532
Making the Connection: Can a Recession Be a		The Real Business Cycle Model	532
Good Time for a Business to Expand?	479	The Austrian Model	532
What Happens during the Business Cycle?	480	Making the Connection: Karl Marx:	
Don't Let This Happen to You Don't Confuse		Capitalism's Severest Critic	533
the Price Level and the Inflation Rate	483		
Will the U.S. Economy Return to Stability?	485		
Conclusion	48 7	PART 7: Monetary and Fiscal Policy	
CHAPTER 15: Aggregate Demand		CHAPTER 16: Money, Banks, and the	
and Aggregate Supply Analysis	494	Federal Reserve System	536
	., .	•	
The Fortunes of Delta Air Lines Follow the	405	Can Greece Function without Banks?	537
Business Cycle	495	16.1 What Is Money, and Why Do We Need It?	538
15.1 Aggregate Demand	496	Barter and the Invention of Money	538
Why Is the Aggregate Demand Curve Downward	107	The Functions of Money	539
Sloping?	496	What Can Serve as Money?	540
Shifts of the Aggregate Demand Curve versus	400	Making the Connection: Apple Didn't Want	
Movements along It	498	My Cash!	541
The Variables That Shift the Aggregate		16.2 How Is Money Measured in the United	
Demand Curve	498	States Today?	541
Don't Let This Happen to You Understand		M1: A Narrow Definition of the Money Supply	542
Why the Aggregate Demand Curve Is		M2: A Broad Definition of Money	543
Downward Sloping	499	Don't Let This Happen to You Don't Confuse	
Solved Problem 15.1: Movements along the		Money with Income or Wealth	543
Aggregate Demand Curve versus Shifts of the		Solved Problem 16.2: The Definitions of	
Aggregate Demand Curve	500	M1 and M2	544

What about Credit Cards and Debit Cards?	544	Making the Connection: Trying to Hit a Moving	
Making the Connection: Are Bitcoins Money?	544	Target: Making Policy with "Real-Time Data"	590
16.3 How Do Banks Create Money?	545	A Summary of How Monetary Policy Works	591
Bank Balance Sheets	546	Don't Let This Happen to You Remember That	
Making the Connection: Would You Borrow		with Monetary Policy, It's the Interest Rates—	
from an Online Peer-to-Peer Lender?	546	Not the Money—That Counts	592
Using T-Accounts to Show How a Bank Can		17.4 Monetary Policy in the Dynamic Aggregate	
Create Money	548	Demand and Aggregate Supply Model	592
The Simple Deposit Multiplier	550	The Effects of Monetary Policy on Real GDP and	
Don't Let This Happen to You Don't Confuse		the Price Level: A More Complete Account	593
Assets and Liabilities	551	Using Monetary Policy to Fight Inflation	594
Solved Problem 16.3: Showing How Banks		Solved Problem 17.4: The Effects of Monetary	
Create Money	551	Policy	595
The Simple Deposit Multiplier versus the		17.5 A Closer Look at the Fed's Setting of	
Real-World Deposit Multiplier	553	Monetary Policy Targets	59 7
16.4 The Federal Reserve System	554	Should the Fed Target the Money Supply?	597
The Establishment of the Federal Reserve System	554	Why Doesn't the Fed Target Both the Money	
How the Federal Reserve Manages the		Supply and the Interest Rate?	597
Money Supply	556	The Taylor Rule	598
The "Shadow Banking System" and the Financial		Solved Problem 17.5: Applying the Taylor Rule	599
Crisis of 2007–2009	558	Inflation Targeting	600
16.5 The Quantity Theory of Money	561	Making the Connection: Should the Fed Worry	
Connecting Money and Prices: The Quantity		about the Prices of Food and Gasoline?	601
Equation	561	17.6 Fed Policies during the 2007–2009 Recession	603
The Quantity Theory Explanation of Inflation	561	The Inflation and Deflation of the Housing	
How Accurate Are Forecasts of Inflation Based		Market Bubble	603
on the Quantity Theory?	562	The Changing Mortgage Market	605
High Rates of Inflation	563	The Role of Investment Banks	605
Making the Connection: The German		Making the Connection: The Wonderful World	
Hyperinflation of the Early 1920s	564	of Leverage	606
Conclusion	565	The Fed and the Treasury Department Respond	607
		Conclusion	609
CHAPTER 17: Monetary Policy	574		
•		CHAPTER 18: Fiscal Policy	618
Why Would a Bank Pay a Negative Interest Rate?	575	•	
17.1 What Is Monetary Policy?	57 6	Does Government Spending Create Jobs?	619
The Goals of Monetary Policy	576	18.1 What Is Fiscal Policy?	620
17.2 The Money Market and the Fed's Choice	E 7.0	What Fiscal Policy Is and What It Isn't	620
of Monetary Policy Targets	578 570	Automatic Stabilizers versus Discretionary	(20
Monetary Policy Targets	578	Fiscal Policy	620
The Demand for Money	578 570	An Overview of Government Spending and Taxes	621
Shifts in the Money Demand Curve	579	Making the Connection: Is Spending on Social	(22
How the Fed Manages the Money Supply:	F00	Security and Medicare a Fiscal Time Bomb?	623
A Quick Review	580	18.2 The Effects of Fiscal Policy on Real GDP	(25
Equilibrium in the Money Market	580	and the Price Level	625
A Tale of Two Interest Rates	581 582	Expansionary and Contractionary Fiscal Policy	625
Choosing a Monetary Policy Target	582 583	Don't Let This Happen to You Don't Confuse	626
The Importance of the Federal Funds Rate	584	Fiscal Policy and Monetary Policy	626
17.3 Monetary Policy and Economic Activity	584	A Summary of How Fiscal Policy Affects Aggregate Demand	627
How Interest Rates Affect Aggregate Demand The Effects of Monetary Policy on Peol CDP	J0 1	18.3 Fiscal Policy in the Dynamic Aggregate	627
The Effects of Monetary Policy on Real GDP and the Price Level	585	Demand and Aggregate Supply Model	627
Making the Connection: Too Low for Zero:	202	18.4 The Government Purchases and	UZ/
Central Banks, Quantitative Easing, and		Tax Multipliers	629
Negative Interest Rates	586	The Effect of Changes in the Tax Rate	631
Can the Fed Eliminate Recessions?	588	Taking into Account the Effects of	071
Fed Forecasts	589	Aggregate Supply	631
	, ,	86***********************************	001

The Multipliers Work in Both Directions	632	Don't Let This Happen to You Remember	
Solved Problem 18.4: Fiscal Policy Multipliers	632	That Trade Creates Both Winners and Losers	669
18.5 The Limits to Using Fiscal Policy to		Where Does Comparative Advantage Come From?	669
Stabilize the Economy	633	Comparative Advantage over Time: The Rise and	
Making the Connection: Why Was the		Fall—and Rise—of the U.S. Consumer Electronics	
Recession of 2007–2009 So Severe?	634	Industry	670
Does Government Spending Reduce Private		19.4 Government Policies That Restrict	
Spending?	635	International Trade	671
Crowding Out in the Short Run	635	Tariffs	672
Crowding Out in the Long Run	637	Quotas and Voluntary Export Restraints	673
Fiscal Policy in Action: Did the Stimulus Package		Measuring the Economic Effect of the Sugar Quota	674
of 2009 Succeed?	637	Solved Problem 19.4: Measuring the Economic	
Making the Connection: Do We Depend Too		Effect of a Quota	675
Much on the Fed?	642	The High Cost of Preserving Jobs with Tariffs	
18.6 Deficits, Surpluses, and Federal		and Quotas	676
Government Debt	643	Making the Connection: Smoot-Hawley, the	
How the Federal Budget Can Serve as an		Politics of Tariffs, and the Price of Protecting	
Automatic Stabilizer	644	a Vanishing Industry	677
Making the Connection: Did Fiscal Policy Fail		19.5 The Arguments over Trade Policies and	
during the Great Depression?	645	Globalization	679
Should the Federal Budget Always Be Balanced?	646	Why Do Some People Oppose the World Trade	
Solved Problem 18.6: The Greek Government		Organization?	679
Confronts a Budget Deficit	646	Making the Connection: Protecting Consumer	
The Federal Government Debt	647	Health or Protecting U.S. Firms from	
Is Government Debt a Problem?	647	Competition?	681
18.7 The Effects of Fiscal Policy in the Long Run	648	Dumping	682
The Long-Run Effects of Tax Policy	648	Positive versus Normative Analysis (Once Again)	682
Tax Simplification	649	19.6 The Foreign Exchange Market	
The Economic Effect of Tax Reform	649	and Exchange Rates	683
How Large Are Supply-Side Effects?	650	Equilibrium in the Market for Foreign Exchange	684
Conclusion	651	How Do Shifts in Demand and Supply	
		Affect the Exchange Rate?	685
CHAPTER 19: Comparative Advantage,		Some Exchange Rates Are Not Determined by	
International Trade, and Exchange Rates	660	the Market	686
illemational flade, and excharige Raies	000	How Movements in the Exchange Rate	
President Obama, Nike, and Free Trade	661	Affect Exports and Imports	686
19.1 The United States in the International		Don't Let This Happen to You Don't	
Economy	662	Confuse What Happens When a Currency	
The Importance of Trade to the U.S. Economy	663	Appreciates with What Happens When	
Making the Connection: Would New Balance		It Depreciates	687
Be Helped or Hurt by the Trans-Pacific		Solved Problem 19.6: Subaru Benefits	
Partnership?	663	from a Weak Yen	687
U.S. International Trade in a World Context	664	Conclusion	689
19.2 Comparative Advantage in International Trade	665		
A Brief Review of Comparative Advantage	665	Glossary	G-1
Comparative Advantage and Absolute Advantage	666	Ologguiy	9-1
19.3 How Countries Gain from International Trade	66 7	Company Index	I-1
Increasing Consumption through Trade	667	Subject Index	I-3
Why Don't We See Complete Specialization?	668		
Does Anyone Lose as a Result of International Trade?	669	Credits	C-1

LIST OF **FEATURES**

Chapter Title	Chapter Opener	Making the Connection	An Inside Look
Chapter 1: Economics: Foundations and Models	Will Smart Devices Revolutionize Health Care?	Does Health Insurance Give People an Incentive to Become Obese? • It's Saturday Afternoon; Why Aren't You at the Game? • Should Medical School Be Free?	Smart Medical Devices—Right Before Your Very Eyes
Chapter 2: Trade- offs, Comparative Advantage, and the Market System	Managers at Tesla Motors Face Trade-Offs	Comparative Advantage, Opportunity Cost, and Housework • A Story of the Market System in Action: How Do You Make an iPad? • An Elementary Case of Copyright	You're Going to Need a MUCH Bigger Charging Station
Chapter 3: Where Prices Come From: The Interaction of Demand and Supply	How Smart Is Your Watch?	Are Smartwatches Substitutes for Smartphones? • Tough Times for Big Macs and Golf • Forecasting the Demand for iPhones • Demand and Supply Trashes Plastic Recycling	Apple Watch Inspires Development of Complementary Products
Chapter 4: Market Efficiency and Market Failure	The Sharing Economy, Phone Apps, and Rent Control	The Consumer Surplus from Broadband Internet Service • Price Floors in Labor Markets: The Debate over Minimum Wage Policy • Why Is Uber Such a Valuable Company? • Should the Government Tax Cigarettes and Soda? • Can a Carbon Tax Reduce Global Warming?	Airbnb Customers to Pay Hotel Taxes
Chapter 5: The Economics of Health Care	How Much Will You Pay for Health Insurance?	The Increasing Importance of Health Care in the U.S. Economy • Are U.S. Firms Handicapped by Paying for Their Employees' Health Insurance? • How Much Is That MRI Scan?	See MyEconLab for a news article and analysis.
Chapter 6: Firms, the Stock Market, and Corporate Governance	Is Twitter the Next Facebook?	Why Are Fewer Young People Starting Businesses? • The Rating Game: Is the U.S. Treasury Likely to Default on Its Bonds? • Why Are Many People Poor Stock Market Investors?	See MyEconLab for a news article and analysis.

Chapter Title	Chapter Opener	Making the Connection	An Inside Look
Chapter 7: Consumer Choice and Elasticity	J.C. Penney Customers Didn't Buy into "Everyday Low Prices"	Are There Any Upward-Sloping Demand Curves in the Real World? • Is Uber Price Gouging? • A Blogger Who Understands the Importance of Ignoring Sunk Costs • J.C. Penney Meets Behavioral Economics	See MyEconLab for a news article and analysis.
Chapter 8: Technology, Production, and Costs	Will the Cost of MOOCs Revolutionize Higher Education?	UPS Uses Technology to Deal with a Surge in Holiday Packages • Adam Smith's Famous Account of the Division of Labor in a Pin Factory • The Colossal River Rouge: Diseconomies of Scale at Ford Motor Company	See MyEconLab for a news article and analysis.
Chapter 9: Firms in Perfectly Competitive Markets	Are Cage-Free Eggs the Road to Riches?	Losing Money in the Solar Panel Industry • In the Apple iPhone App Store, Easy Entry Makes the Long Run Pretty Short	See MyEconLab for a news article and analysis.
Chapter 10: Monopoly and Antitrust Policy	A Monopoly on Lobster Dinners in Maine?	Is the NCAA a Monopoly? • Does Hasbro Have a Monopoly on Monopoly? • Are Diamond Profits Forever? The De Beers Diamond Monopoly • Did Apple Violate the Law in Pricing e-Books?	See MyEconLab for a news article and analysis.
Chapter 11: Monopolistic Competition and Oligopoly	Is Chipotle the New McDonald's?	Is the Trend toward Healthy Eating a Threat to Chipotle's Market Niche? • Are All Cupcakes the Same? • Hard Times in Atlantic City • Do Airlines Collude on Capacity to Keep Prices High?	See MyEconLab for a news article and analysis.
Chapter 12: GDP: Measuring Total Production and Income	Ford Motor Company Rides the Business Cycle	Adding More of Lady Gaga to GDP • Why Do Many Developing Countries Have Such Large Underground Economies? • How Did the Standard of Living in Nigeria Almost Double Overnight?	See MyEconLab for a news article and analysis.

Chapter Title	Chapter Opener	Making the Connection	An Inside Look
Chapter 13: Unemployment and Inflation	Why Is JPMorgan Chase Laying Off Workers?	Eight Million Workers Are Missing! • How Should We Categorize Unemployment at JPMorgan Chase? • What's So Bad about Falling Prices?	See MyEconLab for a news article and analysis.
Chapter 14: Economic Growth, the Financial System, and Business Cycles	Economic Growth and the Business Cycle at Corning, Inc.	The Connection between Economic Prosperity and Health • Can India Sustain Its Rapid Growth? • Ebenezer Scrooge: Accidental Promoter of Economic Growth? • Can a Recession Be a Good Time for a Business to Expand?	See MyEconLab for a news article and analysis.
Chapter 15: Aggregate Demand and Aggregate Supply Analysis	The Fortunes of Delta Air Lines Follow the Business Cycle	Which Components of Aggregate Demand Changed the Most during the 2007–2009 Recession? • How Sticky Are Wages? • Does It Matter What Causes a Decline in Aggregate Demand? • How Long Is the Long Run in Macroeconomics? • Karl Marx: Capitalism's Severest Critic	See MyEconLab for a news article and analysis.
Chapter 16: Money, Banks, and the Federal Reserve System	Can Greece Function without Banks?	Apple Didn't Want My Cash! • Are Bitcoins Money? • Would You Borrow from an Online Peer-to-Peer Lender? • The German Hyperinflation of the Early 1920s	See MyEconLab for a news article and analysis.
Chapter 17: Monetary Policy	Why Would a Bank Pay a Negative Interest Rate?	Too Low for Zero: Central Banks, Quantitative Easing, and Negative Interest Rates • Trying to Hit a Moving Target: Making Policy with "Real-Time Data" • Should the Fed Worry about the Prices of Food and Gasoline? • The Wonderful World of Leverage	See MyEconLab for a news article and analysis.
Chapter 18: Fiscal Policy	Does Government Spending Create Jobs?	Is Spending on Social Security and Medicare a Fiscal Time Bomb? • Why Was the Recession of 2007–2009 So Severe? • Do We Depend Too Much on the Fed? • Did Fiscal Policy Fail during the Great Depression?	See MyEconLab for a news article and analysis.
Chapter 19: Comparative Advantage, International Trade, and Exchange Rates	President Obama, Nike, and Free Trade	Would New Balance Be Helped or Hurt By the Trans-Pacific Partnership? • Smoot-Hawley, the Politics of Tariffs, and the Cost of Protecting a Vanishing Industry • Protecting Consumer Health or Protecting U.S. Firms from Competition?	See MyEconLab for a news article and analysis.

PREFACE

Our approach in this new edition remains what it was in the first edition, published more than 10 years ago: To provide students and instructors with an economics text that delivers complete economics coverage with many real-world business examples. Our goal has been to teach economics in a "widget-free" way by using real-world business and policy examples. We are gratified by the enthusiastic response from students and instructors who have used the first five editions of this book and who have made it one of the best-selling economics textbooks on the market.

Much has happened in the U.S. and world economies since we prepared the previous edition. We have incorporated many of these developments in the new real-world examples in this edition and also in the digital resources.

Digital Resources

While our basic approach of placing applications in the forefront of the discussion remains the same, this new edition has been thoroughly revised. We have a wide array of digital resources for students and instructors to use with either the eText version of the book or the MyEconLab supplement to the printed text. Below is an overview. Please see Preface pages 13–17 for more details.

Digital Features Located in MyEconLab

MyEconLab is a unique online course management, testing, and tutorial resource. It is included with the eText version of the book or as a supplement to the print book. Students and instructors will find the following online resources to accompany this edition:

- Videos. There are more than 66 Making the Connection features in the book that provide real-world reinforcement of key concepts. Each feature is accompanied by a two- or three-minute video of the author explaining the key point of that Making the Connection. Related assessment is included with each video, so students can test their understanding. The goal of these videos is to summarize key content and bring the applications to life. In our experience, many students benefit from this type of online learning and
- Concept Checks. Each section of each learning objective concludes with an online Concept Check that contains one or two multiple-choice, true/false, or fill-in questions. These checks act as "speed bumps" that encourage students to stop and check their understanding of fundamental terms and concepts before moving on to the next section. The goal of this digital resource is to help students assess their progress on a section-by-section basis, so they can be better prepared for homework, quizzes, and exams.
- Animations. Graphs are the backbone of introductory economics, but many students struggle to understand and work with them. Each of the 168 numbered figures in the text has a supporting animated version online. The goal of this digital resource is to help students understand shifts in curves, movements along curves, and changes in equilibrium values. Having an animated version of a graph helps students who have difficulty interpreting the static version in the printed text. Graded practice exercises are included with the animations. In our experience, many students benefit from this type of online learning.

- Interactive Solved Problems. Many students have difficulty applying economic concepts to solving problems. The goal of this digital resource is to help students overcome this hurdle by giving them a model of how to solve an economic problem by breaking it down step by step. Each of the 38 Solved Problems in the printed text is accompanied by a similar problem online, so students can have more practice and build their problem-solving skills. These interactive tutorials help students learn to think like economists and apply basic problem-solving skills to homework, quizzes, and exams. The goal is for students to build skills they can use to analyze real-world economic issues they hear and read about in the news. Each Solved Problem in MyEcon-Lab and the digital eText also includes at least one additional graded practice exercise for students.
- Graphs Updated with Real-Time Data from FRED. Select graphs are continuously updated online with the latest available data from FRED (Federal Reserve Economic Data), which is a comprehensive, up-to-date data set maintained by the Federal Reserve Bank of St. Louis. Students can display a pop-up graph that shows new data plotted in the graph. The goal of this digital feature is to help students understand how to work with data and understand how including new data affects graphs.
- Interactive Problems and Exercises Updated with Real-Time Data from FRED. The end-of-chapter problems in eight chapters, beginning with Chapter 6, include Real-Time Data Exercises that use the latest data from FRED. The goals of this digital feature are to help students become familiar with this key data source, learn how to locate data, and develop skills in interpreting data.

New to the Fifth Edition Chapters

- All companies in the chapter openers have been either replaced with new companies or updated with current information.
- Chapters 1–4 include new *An Inside Look* news articles and analyses to help students apply economic thinking to current events and policy debates. Additional news articles and analyses are updated weekly on MyEconLab.
- There are 27 new *Making the Connection* features to help students tie economic concepts to current events and policy issues.
- There are 12 new *Solved Problems*. This feature helps students break down and answer economic problems step by step.

New Chapter Openers, *Making the Connections*, *Solved Problems*, and *Inside Looks*

Here are the new or heavily revised chapter-opening business cases and accompanying *Inside Look* news articles. The business or issue introduced in the chapter opener is revisited within the chapter in either a *Making the Connection* or a *Solved Problem*. The following are new to this edition. Please see the detailed table of contents for the list of features for all chapters.

Chapter 1, "Economics: Foundations and Models," opens with a new discussion of whether smart devices will revolutionize health care and closes with *An Inside Look* newspaper article and analysis of how Google is adding to its growing list of technological innovations by partnering with Swiss pharmaceutical company Novartis to develop smart contact lenses to help patients manage diabetes. New *Solved Problem 1.1* examines how managers at medical technology firm OraSure use marginal analysis to make an advertising decision. A new *Making the Connection* examines how opportunity costs can help us understand why many students have stopped attending college football games.

Chapter 2, "Trade-offs, Comparative Advantage, and the Market System," opens with a new discussion of the manufacturing decisions managers at Tesla Motors face and closes with *An Inside Look* that discusses the resources Apple has assembled to meet an aggressive plan to develop and produce an electric vehicle as early as 2020. A new *Making the Connection* uses Sir Arthur Conan Doyle's legendary character Sherlock Holmes to illustrate copyright laws for books and movies.

Chapter 3, "Where Prices Come From: The Interaction of Demand and Supply," opens with a new discussion of the market for smartwatches and closes with *An Inside Look* that examines how the Apple smartwatch is inspiring the development of other wearable devices. There are three new *Making the Connections*: "Are Smartwatches Substitutes for Smartphones?"; "Tough Times for Big Macs and Golf"; and "Demand and Supply Trashes Plastic Recycling."

Chapter 4, "Market Efficiency and Market Failure," opens with an updated discussion of how Airbnb and the sharing economy affects rent control policy in San Francisco and closes with *An Inside Look* that examines why government officials in Malibu, California, imposed a tax on short-term rentals of apartments booked through Airbnb. A new *Making the Connection* examines why investors expect Uber to be very profitable.

Chapter 5, "The Economics of Health Care," opens with a new discussion of how the Patient Protection and Affordable Care Act of 2010 could affect the health care plan at T. Cain Grocery, which operates five Piggly Wiggly supermarkets in Alabama and Florida. New *Solved Problem 5.4* shows students how to use the demand and supply model to explain changes in health care spending. A new *Making the Connection* discusses the increasing importance of health care in the U.S. economy.

Chapter 6, "Firms, the Stock Market, and Corporate Governance," opens with a new discussion of Twitter and the benefits and costs of becoming a publicly owned firm. New *Solved Problem 6.2* analyzes why Warren Buffett likes mutual funds, and new *Solved Problem 6.4* discusses whether Dodd-Frank will improve corporate governance. There are two new *Making the Connections*: "Why Are Fewer Young People Starting Businesses?" and "Why Are Many People Poor Stock Market Investors?"

Chapter 7, "Consumer Choice and Elasticity," opens with an updated discussion of a failed pricing strategy at J. C. Penney. There are two new *Making the Connections*: "Is Uber Price Gouging?" and "Why Does Amazon Care about Price Elasticity?"

Chapter 8, "Technology, Production, and Costs," opens with a new discussion of MOOCs (massive open online courses). A new *Making the Connection* explains how UPS adopted new technology to deliver more packages with the same number of workers and planes. A new *Solved Problem* in the appendix discusses how firms respond to differences in input price ratios.

Chapter 9, "Firms in Perfectly Competitive Markets," opens with a new discussion of cage-free eggs. New *Solved Problem 9.4* examines when managers should shut down an oil well.

Chapter 10, "Monopoly and Antitrust Policy," includes a new *Making the Connection* that examines whether the National Collegiate Athletic Association (NCAA) should be considered a monopoly. New *Solved Problem 10.5* shows students how to determine a pricing strategy for a MOOC (massive open online course).

Chapter 11, "Monopolistic Competition and Oligopoly," opens with a new discussion of the sources of Chipotle Mexican Grill's success. There are four new *Making the Connections*: "Is the Trend toward Healthy Eating a Threat to Chipotle's Market Niche?;" "Are All Cupcakes the Same?"; "Hard Times in Atlantic City"; and

"Do Airlines Collude on Capacity to Keep Prices High?" New *Solved Problem 11.3* examines Buffalo Wild Wings' strategy to differentiate its restaurants.

Chapter 12, "GDP: Measuring Total Production and Income," opens with updated coverage of how the business cycle affects Ford Motor Company and includes a new *Making the Connection* about how calculating GDP changes the way the standard of living in Nigeria is measured.

Chapter 13, "Unemployment and Inflation," opens with a new discussion of JPMorgan's 2015 decision to lay off workers. There are two new *Making the Connections*: "Eight Million Workers Are Missing!" and "How Should We Categorize Unemployment at JPMorgan Chase?" New *Solved Problem 13.5* shows students how to use data to calculate real hourly wages.

Chapter 14, "Economic Growth, the Financial System, and Business Cycles," opens with a new discussion of how Corning has experienced long-run growth while experiencing the ups and downs of the business cycle. New *Solved Problem* 14.1 focuses on the connection between productivity and prosperity, and new *Solved Problem* 14.2 shows students how to apply the loanable funds model to analyze the effect of budget deficits.

Chapter 15, "Aggregate Demand and Aggregate Supply Analysis," opens with a new discussion of the effect of the business cycle on Delta Air Lines and includes a new *Making the Connection* that discusses how unusually long it took following the 2007–2009 recession for real GDP and employment to return to the levels achieved at the business cycle peak.

Chapter 16, "Money, Banks, and the Federal Reserve System," opens with a new discussion of the 2015 banking crisis in Greece and includes a new *Making the Connection* on peer-to-peer lending.

Chapter 17, "Monetary Policy," opens with a new discussion of the connection between monetary policy and borrowers in Europe paying negative nominal interest rates on bank loans. Two new *Making the Connections* examine the connection between central bank policies of quantitative easing and negative interest rates, and why the Federal Reserve usually ignores fluctuations in food and energy prices.

Chapter 18, "Fiscal Policy," opens with a new discussion of the effects of federal government spending to rebuild a highway leading to the Golden Gate Bridge. A new Making the Connection discusses whether macroeconomic policy is too dependent on the Federal Reserve. New Solved Problem 18.6 analyzes the effects of the Greek government attempting to balance its budget during a recession.

Chapter 19, "Comparative Advantage, International Trade, and Exchange Rates," opens with a new discussion about how Bayer deals with fluctuating exchange rates. There are three new *Making the Connections*: "Would New Balance Be Helped or Hurt by the Trans-Pacific Partnership?"; "Smoot-Hawley, the Politics of Tariffs, and Protecting a Vanishing Industry"; and "Protecting Consumer Health or Protecting U.S. Firms from Competition?" New *Solved Problem* 19.2 analyzes how Subaru is affected by fluctuations in the value of the yen.

Other Changes to Chapters

- Chapter 14 includes a new section that discusses why firms like Corning are particularly vulnerable to fluctuations in demand during the business cycle.
- We have added the following new tables to present information in an easy-to-read format: Table 1.1, "Issues in Microeconomics and Macroeconomics"; Table 10.2, "Federal

- Government Standards for Horizontal Mergers"; and Table 17.3, "Treasury and Fed Actions at the Beginning of the Financial Crisis."
- To make room for the new content described earlier, we have cut approximately 25
 Making the Connections and 10 Solved Problems from the previous edition and transferred
 some of them to the book's Instructor's Manual, where they are available for instructors
 who wish to continue using them.
- Figures and tables have been updated with the latest data available.
- Many of the end-of-chapter problems have been either replaced or updated. To most
 chapters, we have added one or two new problems that include graphs for students to
 analyze. Select chapters have a category called *Real-Time Data Exercises*. Some of these
 exercises have been updated for this new edition.
- Finally, we have gone over the text literally line by line, tightening the discussion, rewriting unclear points, and making many small changes. We are grateful to the many instructors and students who made suggestions for improvements in the previous edition. We have done our best to incorporate as many of those suggestions as possible.

The Foundation:

Contextual Learning and Modern Organization

We believe a course is a success if students can apply what they have learned to both their personal lives and their careers, and if they have developed the analytical skills to understand what they read in the media. That's why we explain economic concepts by using many real-world business examples and applications in the chapter openers, graphs, *Making the Connection* features, *An Inside Look* features, and end-of-chapter problems. This approach helps both business majors and liberal arts majors become educated consumers, voters, and citizens. In addition to our widget-free approach, we have a modern organization and place interesting policy topics early in the book to pique student interest.

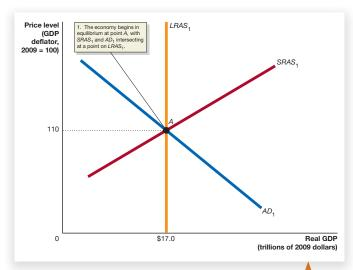
We are convinced that students learn to apply economic principles best if they are taught in a familiar context. Whether they become artists, social workers, bankers, or government employees, students benefit from understanding economics. Though business students will have many opportunities to see economic principles in action in various courses, liberal arts students may not. We therefore use many diverse real-world business and policy examples to illustrate economic concepts and develop educated consumers, voters, and citizens. Here are a few highlights of our approach to microeconomics:

• A strong set of introductory chapters. The introductory chapters provide students with a solid foundation in the basics. We emphasize the key ideas of marginal analysis and economic efficiency. In Chapter 4, "Market Efficiency and Market Failure," we use the concepts of consumer and producer surplus to measure the economic effects of price ceilings and price floors as they relate to the familiar examples of rental properties and the minimum wage. (We revisit consumer and producer surplus in Chapter 15, "Monopoly and Antitrust Policy," where we examine the effect of market power on economic efficiency, and in Chapter 19, "Comparative Advantage, International Trade, and Exchange Rates," where we discuss outsourcing and analyze government policies that affect trade.) In Chapter 6, "Firms, the Stock Market, and Corporate Governance," we provide students with a basic understanding of how firms are organized, raise funds, and provide information to investors. We also illustrate how in a market system entrepreneurs meet consumer wants and efficiently organize production.

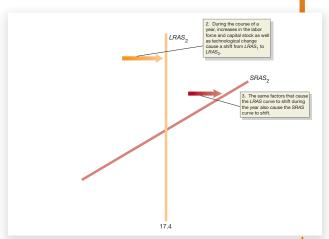
- Early coverage of policy issues. To expose students to policy issues early in the course, we discuss health care policy in Chapter 1, "Economics: Foundations and Models"; rent control and the minimum wage in Chapter 4, "Market Efficiency and Market Failure"; health care policy in Chapter 5, "The Economics of Health Care"; and government policy toward illegal drugs in Chapter 7, "Consumer Choice and Elasticity."
- A modern approach to macroeconomics. Students come to study macroeconomics with a strong interest in understanding events and developments in the economy. We try to capture that interest and develop students' economic intuition and understanding. We present macroeconomics in a way that is modern and based in the real world of business and economic policy. And we believe we achieve this presentation without making the analysis more difficult. We avoid the recent trend of using simplified versions of intermediate models, which are often more detailed and complex than what students need to understand the basic macroeconomic issues. Instead, we use a more realistic version of the familiar aggregate demand and aggregate supply model to analyze short-run fluctuations and monetary and fiscal policy. We also avoid the "dueling schools of thought" approach often used to teach macroeconomics at the principles level. We emphasize the many areas of macroeconomics where most economists agree. And we present throughout real business and policy situations to develop students' intuition. Here are a few highlights of our approach to macroeconomics:
- A broad discussion of macro statistics. Many students pay at least some attention to the financial news and know that the release of statistics by federal agencies can cause movements in stock and bond prices. A background in macroeconomic statistics helps clarify some of the policy issues encountered in later chapters. In Chapter 12, "GDP: Measuring Total Production and Income," and Chapter 13, "Unemployment and Inflation," we provide students with an understanding of the uses and potential shortcomings of the key macroeconomic statistics, without getting bogged down in the minutiae of how the statistics are constructed. So, for instance, we discuss the important differences between the payroll survey and the household survey for understanding conditions in the labor market. We explain why financial markets react more strongly to news from the payroll survey. We provide a discussion of the employment-population ratio, which is not covered in some other books but which many economists regard as a key measure of labor market performance. Chapter 17, "Monetary Policy," discusses why the Federal Reserve prefers to measure inflation using the core personal consumption expenditures price index rather than the consumer price index.
- Early coverage of long-run topics. We place key macroeconomic issues in their long-run context in Chapter 14, "Economic Growth, the Financial System, and Business Cycles." Chapter 14 puts the business cycle in the context of underlying long-run growth and discusses what actually happens during the phases of the business cycle. We believe this material is important if students are to have the understanding of business cycles they will need to interpret economic events; this material is often discussed only briefly or omitted entirely in other books.
- A dynamic model of aggregate demand and aggregate supply. We take a fresh approach to the standard aggregate demand and aggregate supply (AD–AS) model. We realize there is no good, simple alternative to using the AD–AS model when explaining movements in the price level and in real GDP. But we know that more instructors are dissatisfied with the AD–AS model than with any other aspect of the macro principles course. The key problem, of course, is that AD–AS is a static model that attempts to account for dynamic changes in real GDP and the price level. Our approach retains the basics of the AD–AS model but makes it more accurate

and useful by making it more dynamic. We emphasize two points: (1) Changes in the position of the short-run (upward-sloping) aggregate supply curve depend mainly on the state of expectations of the inflation rate and (2) the existence of growth in the economy means that the long-run (vertical) aggregate supply curve shifts to the right every year. This "dynamic" AD-AS model provides students with a more accurate understanding of the causes and consequences of fluctuations in real GDP and the price level. Chapter 15, "Aggregate Demand and Aggregate Supply Analysis," includes a three-layer, full-color acetate for the key introductory dynamic AD-AS graph (Figure 15.8, "A Dynamic Aggregate Demand and Aggregate Supply Model," on page 518 and reproduced to the right). We created this acetate to help students see how the graph builds step by step and to help make the graph easier for instructors to present. The acetate will help instructors who want to use dynamic AD-AS in class but believe the model needs to be developed carefully. We introduce this model in Chapter 15 and use it to discuss monetary policy in Chapter 17, "Monetary Policy," and fiscal policy in Chapter 18, "Fiscal Policy." The material on dynamic AD-AS is presented in self-contained sections in Chapters 15, 17, and 18, so instructors may safely omit the sections on the dynamic AD-AS model without any loss in continuity to the discussion of macroeconomic theory and policy.

 Coverage of both the demand-side and supply-side effects of fiscal policy. Our discussion of fiscal policy in Chapter 18, "Fiscal Policy," carefully distinguishes between automatic stabilizers and discretionary fiscal policy. We also provide significant coverage of the supply-side effects of fiscal policy.



The first acetate overlay adds the shifts in the long- and short-run aggregate supply curves.



The second acetate overlay adds the shifts in the aggregate demand curve to complete the dynamic model.

